GastroZentrum Hirslanden





[PROGRAM]

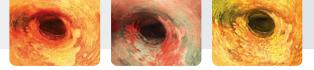
ENDOSWISS 2021 VIRTUAL LIVE

INTERNATIONAL WORKSHOP ON

DIAGNOSTIC AND THERAPEUTIC ENDOSCOPY

ZURICH, 25/26 June 2021

WWW.ENDOSWISS.CH



WELCOME



EndoSwiss 2021 Virtual Live 25/26 June "Controversies in Endoscopy"

EndoSwiss, the international course on diagnostic and therapeutic endoscopy, welcomes you for the next edition. This year we came up with a completely new concept of a fully virtual live endoscopy course. Like in the past highly recognized pioneers and outstanding experts will demonstrate the latest developments in gastrointestinal endoscopy. Video live cases from several international and national endoscopy centers will be presented and discussed live with the international faculty members in a TV studio in Zurich.

Focus of the meeting are «Controversies in Endoscopy». Currently, there are many different endoscopic approaches and devices for diagnosis and treatment of a specific condition or disease. We will highlight the best approaches and discuss the underlying evidence in controverse situations including the managment of potential complications. The meeting will be live-streamed on the EndoSwiss meeting platform, on Endo Academy and on Endoscopy Campus.

Conference language will be English with simultaneous translation into Russian by native russian speaking endoscopists. All cases will be finally uploaded on our educational EndoSwiss Youtube channel after the meeting.

The course follows the guidelines and policies of ASGE and ESGE for live demonstrations and is designed for gastroenterologists, surgeons, practising physicians, endoscopy nurses, trainees and students.

We would be very happy if you joined our course online. Looking forward to welcoming you from Zurich!

Stefan Seewald, Stefan Groth, Andreas Müller, Bernhard Sauter, Jonas Zeitz

FRIDAY, 25 JUNE 2021 _



3.00 - 4.30 Satellite Symposium

New approaches and perspectives in diagnostic and therapeutic endoscopy

Moderation: M. Kaminski & S. Seewald

- 3.00 3.05 Welcome
- 3.05 3.20 Artificial intelligence how we will do colonoscopy in 10 years? Y. Mori
- 3.25 3.40 Detection of Barrett's early neoplasia will the computer take it over? J. Bergman

Presentation of GIF XZ 1200 - the novel Olympus Zoom endoscope

H. Neuhaus & S. Seewald

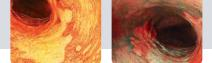
- 3.45 4.00 Challenges of third and forth space endoscopy H. Inoue
- 4.05 4.20 How to use novel technology for improving colonic ESD- an update N. Yahagi
- 4.25 4.30 Question corner: What technology can we expect next? Interview with Harald Dremel, Director Market Development & Public Affairs



Controversies in Endoscopy

9.00	Welcome
9.05 - 9.55	Live session 1 Improvement of adenoma detection rate – current technoloy & perspectives & relevance Moderation: S. Seewald
9.05 - 9.15	Improvement of ADR – Expectations on novel technology M. Kaminski
9.15 - 9.30	Live demonstration of current AI systems Zurich, Milano
9.30 - 9.45	Discussion M. Kaminski, A. Repici, A. Müller, Y. Mori
9.45 - 9.55	Al in the colon - current evidence and perspectives A. Repici
9.55 - 10.00	Question corner: What technology can we expect next? Interview with Saskia Papa, Product Manager FUJIFILM Europe
10.05 - 11.00	Live session 2 Zenker's diverticulum – different approaches & opinions – where is the evidence? Moderation: J. Bergman
10.00 - 10.05	Anatomy of Zenker's diverticulum S. Groth
10.05 - 10.35	Live demonstration of different endoscopic approaches and equipement Zurich, Dusseldorf, Tokyo

SATURDAY, 26 JUNE 2021



Controversies in Endoscopy

10.35 - 10.45	Endoscopic treatment of Zenker's diverticulum -
	what is the evidence?
	H. Neuhaus

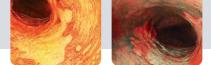
- 10.45 11.00 Complications of endoscopic treatment of Zenker's diverticulum & management S. Seewald, P.M. Schneider, M. Kaminski
- 11.00 11.30 Break
- 11.30 12.10 Live session 3 Part I Novel endoscopic resection techniques – NET in the rectum Moderation: M. Kaminski
- 11.30 11.50 Live demonstrations of different endoscopic resection approaches Luzern, Warsaw, Tokyo
- 11.50 12.00 **Discussion** P. Aepli, N. Yahagi, S. Seewald, A. Noske
- 12.00 12.10 Endoscopic treatment of NET in the rectum evidence of the different approaches R. Frei
- 12.15 12.55 Live session 3 Part II Novel endoscopic resection techniques -New Resection approaches H. Neuhaus, S. Seewald
- 12.15 12.55 Live demonstrations of novel ESD approaches & discussion: Endoscopic subserosa dissection ESSD, Robotics, Water pressure method, Pocket creation method Tokyo & Hong Kong & Tokyo & Tokyo

Controversies in Endoscopy

1.00 - 1. 25	Live session 3 - Part III
	Novel endoscopic resection techniques – Tips & tricks & complication management Moderation: A. Repici, S. Groth
1.00 - 1.25	Live demonstrations on lifting approaches with discussion: Attachment Hoods, Different Lifting-Devices, Perforation Management & Prevention London, Tokyo, Warsaw, Tokyo, Zurich
1.25 - 1.30	Question corner: What technology can we expect next? Interview with Giovanni Di Napoli, President Gastrointestinal Medtronic
1.30 - 1.55	Live competition: EndoSwiss Young talents award Moderation: S. Seewald, S. Groth
	Our candidates: Shannon Melissa Chan, Hong Kong, China: The Use of Over-the-scope-clip (OTSC) vs standard therapy for the prevention of rebleeding in high-risk peptic ulcers: A randomized controlled trial
	Nastazja Pilonis, Warsaw, Poland: Drawing the finish line of the adenoma detection rate
	Yuto Shimamura, Tokyo, Japan: Endoscopic Pressure Study Integrated System (EPSIS)
	Annieke van Baar, Amsterdam, Netherlands: Endoscopic duodenal mucosal resurfacing for the treatment of type 2 diabetes mellitus

Mohamed Hussein, London, UK: Detection and localisation of early neoplasia in Barrett's oesophagus with artificial intelligence

SATURDAY, 26 JUNE 2021



Controversies in Endoscopy

2.00 – 2.55 Live session 4

Pancreaticobiliary novelties - different approaches, lectures & discussion Moderation: H. Neuhaus

Live demonstrations on Pancreaticobiliary novelties & discussion: Spyglass DS, EUS-transenteral guided biliary drainage, P. divisum, Pancreaticolithiasis, Papillectomy Dusseldorf, Leiden, Hong Kong, Mumbai, Zurich Discussion: J. van Hooft, A. Teoh, A. Maydeo, S. Seewald

- 2.55 3.00 **Question corner: What technology can we expect next?** Interview with Carten Clemens, Business Unit Director Endoscopy Central Western Europe, Boston Scientific
- 3.00 3.55 Live session 5

Precut: renaissance of a forgotten approach? What's the problem? Moderation: S. Seewald

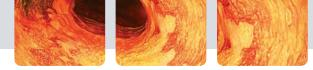
- 3.00 3.15 **Primary Precut a paradigm shift** N. Soehendra
- 3.15 3.25 Live demonstrations Mumbai, Zurich
- 3.25 3.30 How and when do I do precut? H. Neuhaus
- 3.30 3.35 How and when do I do precut? J. van Hooft
- 3.35 3.40 How and when do I do precut? A. Maydeo



3.40 - 3.55	Discussion N. Soehendra, H. Neuhaus, J. van Hooft, A. Maydeo
3.55 - 4.00	Question corner: What technology can we expect next? Interview with Barry Slowey, President Endoscopy COOK Medical
4.00	Closing remarks S. Seewald, S. Groth

IN COOPERATION WITH:





FACULTY

International Endoscopy Centers:

BIDS Mumbai

Evangelisches Krankenhaus Düsseldorf

Department of Cancer Prevention and Department of Oncological Gastroenterology Warsaw

Department of Gastroenterology & Hepatology, University Medical Center Leiden

Digestive Disease Center, Showa University Koto Toyosu Hospital, Tokyo

Division of Research and Development for Minimally Invasive Treatment, Cancer Center, Keio University School of Medicine Tokyo

GastroZentrum Klinik Hirslanden Zürich

Humanitas Research Hospital, Mailand

Jichi Medical University, Tochigi

Kantonsspital Luzern

King's College London


Prince of Wales Hospital Chinese University of Hong Kong

Todua Medical Center, Tiflis

UMC Amsterdam

Faculty:

Patrick Aepli (Switzerland) Vitor Arantes (Brazil) Fridolin Bannwart (Switzerland) Jacques Bergman (The Netherlands) Torsten Beyna (Germany) Philipp Chiu (Hong Kong) Remus Frei (Switzerland) Mamuka Gurgenidze (Georgia) Rehan Haidry (United Kingdom) Amyn Haji (United Kingdom) Yoshikazu Hayashi (Japan) Haruhiro Inoue (Japan) Michał Kaminski (Poland) Sergey Kashin (Russia) Amit Maydeo (India) Yoshimasa Miura (Japan) Yuichi Mori (Norway) Claudio Navarette (Chile) Horst Neuhaus (Germany) Aurelia Noske (Switzerland) Alessandro Repici (Italy) Jesus Rodriguez (Columbia) Nib Soehendra (Germany) Yan Soehendra (Germany) Karl Yu Kim Teng (Philippines) Anthony Teoh (Hong Kong) Jeanin E. van Hooft (The Netherlands) Naohisa Yahagi (Japan) Vladyslav Yakovenko (Ukraine) Hinorori Yamamoto (Japan)



GENERAL NOTES



Course Directors:

Stefan Seewald, Stefan Groth, Andreas Müller, Bernhard Sauter, Jonas Zeitz Hirslanden Clinic Zurich Witellikerstrasse 40 · 8032 Zurich

Organizer:

EndoSwiss Congress GmbH Contact: Jasmina Cantekin Phone: +41 44 387 39 21 E-Mail: jasmina.cantekin@endoswiss.ch

Homepage & online registration:

www.endoswiss.ch

Congress Organisation:

COCS GmbH -Congress Organisation C. Schäfer Tal 12 · 80331 Munich Phone: +49(0) 89/890677-0 Jennifer Haas, Project Management E-mail: jennifer.haas@cocs.de www.cocs.de



Certification:

The certification has been applied for at the Swiss Medical Association.

Concept:

The EndoSwiss 2021 will take place from 25 to 26 June 2021 as an online event. Some days before the congress starts, you will receive your personal access for the EndoSwiss Symposium. The access entitles you to access lectures and streamed cases also on demand even after the online symposium. CME points can only be acquired during participation in the live transmission oft the event.

Congress languages:

English. A Russian stream will be available

Employer/Public sector employer's permit:

In accordance with the FSA Codex, we would request an employer's permit from your employer for participation in this event. The congress "Endo Swiss 2021" is supported by firms from the pharmaceutical/medical sector; however, the sponsors do not have any influence upon the design of the scientific programme. Company symposia are clearly marked.

Programme changes:

Last minute programme changes might be necessary due to work, private and organisational reasons, and will be announced in the course of the programme. This will not result in a right to refund.

Liability:

The organisers and hosts of the congress will not be liable for personal damage or loss of or damage to the property of congress participants, either during the event or as a result of it. Please check the validity of your own insurance. The participant accepts that the event organizer does not accept any liability, in the case that the event or individual parts thereof cannot be held for unforeseen political or economic reasons or is generally hindered or prevented through force majeure, or if lecturer cancellations or similar necessitate programme changes. The participant accepts these conditions by registering.

Time Zone:

The times in the program are CEST (Central European Summer Time).

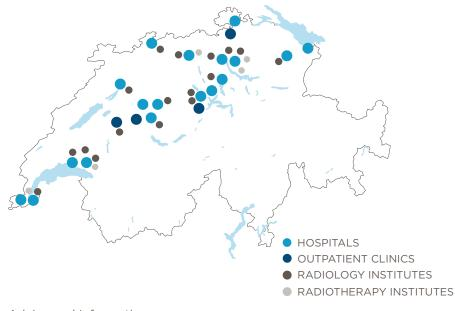




EXPERTISE YOU CAN TRUST

Your health is our primary concern. We look after your health every day at our 18 hospitals, 4 outpatient clinics, 17 radiology institutes and 5 radiotherapy institutes as well as at our integrated outpatient centres and emergency departments. We are here to help you in your region too: Aarau, Bern, Biel, Cham, Düdingen, Geneva, Heiden, Lausanne, Lucerne, Meggen, Münchenstein, Schaffenhausen, St. Gallen and Zurich.

For details about the sites, visit: www.hirslanden.ch/locations



Advice and Information Hirslanden Healthline 0848 333 999

Klinik Hirslanden

Witellikerstrasse 40 · 8032 Zurich T +41 44 387 94 41 · bildung@hirslanden.ch www.klinikhirslanden.ch · www.hirslanden.ch









B BRAUN SHARING EXPERTISE

www.admedics.com

www.taewoong.com

www.bbraun.ch



www.drfalkpharma.ch wv

Www.janssenmedicalcloud.ch



erbe www.erbe-swiss.ch

WWW.ENDOSWISS.CH