

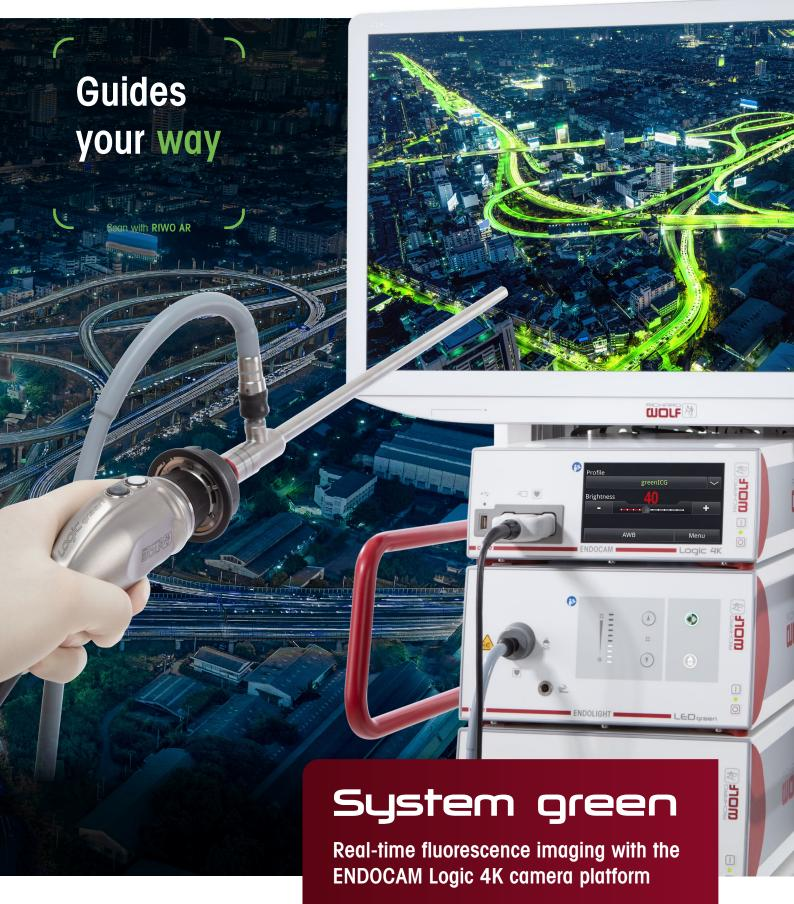
**Duomed Swiss AG** 

Grenzstrasse 5a, 6214 Schenkon Tel. +41 (0)41 510 07 00

www.duomed.com



spirit of excellence



# System green

Real-time fluorescence imaging with the ENDOCAM Logic 4K camera platform

**System green** from Richard Wolf is an excellent visualization solution for real-time ICG/NIR fluorescence imaging which meets the highest standards of endoscopic imaging.

ICG/NIR fluorescence imaging has become one of the most valuable technologies in the field of minimally invasive surgery for applications including intraoperative assessment of visceral perfusion (e.g., enteroanastomosis), visualization of biliary structures in fluorescence cholangiography, or lymph node mapping in oncological procedures (e.g., visualization of sentinel lymph nodes in case of lymphadenectomy).

# High-resolution image quality meets groundbreaking imaging

**System green**, a new member of our ENDOCAM Logic 4K camera platform, enables first-class fluorescence imaging in real time.

- Simultaneous ICG/NIR and white light endoscopy with crystal-clear image quality
- Excellent visualization of visceral perfusion
- Superior exposure of biliary anatomy in fluorescent cholangiography
- Precise sentinel lymph node mapping



Learn more about our new augmented reality app: Download now!











**System green** enables standard white light endoscopy with high-resolution image quality at any time. The system can therefore be used without limitations even in white light mode.



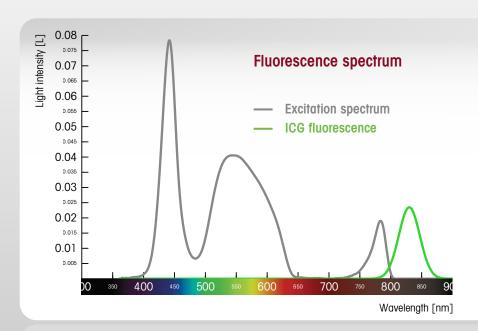
## ENDOLIGHT LEDgreen

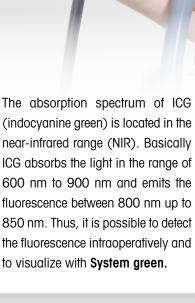
## Perfect illumination for perfect results

**ENDOLIGHT LED green** satisfies the stringent requirements for a high-resolution endoscopy system in both white light and fluorescence applications.

Thanks to the use of special LEDs, there is no need to use a laser diode to visualize the ICG/NIR information. The powerful LED lighting produces a homogeneous, consistently bright endoscopic image. This allows the user to cover two applications with one system - standard white light endoscopy and ICG/NIR fluorescence imaging.

- Powerful, laser-free LED light source for perfect illumination in ICG/NIR and white light endoscopy
- Detailed fluorescence imaging regardless of ICG concentration thanks to automatic regulation of the NIR and white light intensity
- Latest LED technology reduces service and operating costs thanks to its long service life (up to 15,000 hours)
- Virtually silent for a pleasant working environment
- Compatible with the core nova operating theater integration system









spirit of excellence



# green**ICG**

In greenICG mode, the conventional white light endoscopic image is simultaneously combined with the ICG/NIR image information in real time at the touch of a button. This allows the tissue to be differentiated with a high level of detail and contrast with the usual outstanding image quality.



Scan with RIWO AR

## System green

Groundbreaking fluorescence imaging technology



The components of **System green** are designed with the day-to-day challenges of an operating theater in mind. Thanks to their modular concept, they guarantee efficient, flexible, future-proof use in all departments where laparoscopic procedures are performed.

#### Logic camera head green

- For ENDOCAM Logic camera platform
- Also suitable for use in white light endoscopy with no limitations
- Digital image processing and signal transmission with dedicated powerful NIR sensor for high fluorescence sensitivity
- Extremely light and ergonomic for excellent handling
- Integrated lens (f = 24 mm) tailored to use in laparoscopy

#### **ENDOCAM Logic 4K**

ENDOCAM Logic 4K enables endoscopic imaging in native 4K/UHD resolution with the simultaneous provision of additional ICG/NIR image information in two different Special Imaging Modes.

 Richard Wolf Special Imaging Modes: greenICG (white light image with ICG overlay) greenICG pure (grayscale image with ICG overlay)

 High-resolution endoscopic image with crystal-clear 4K/UHD quality

 ICG-ready: Existing devices can simply be upgraded by means of a software update





## PANOVIEW ULTRA telescopes

The new fiber design and a particularly bright lens system ensure crystal-clear images and a longer service life.

- 4K/UHD endoscope for a bright, crystal-clear, razor-sharp image
- Optimized for ICG/NIR applications
- Also ideal for standard white light endoscopy
- Natural color visualization in white light mode as well as in System green mode greenICG



"The image quality and the excellent contrast levels in the case of lymph nodes that have not yet been dissected represent a quantum leap forward compared to existing systems."

**Dr. med. Uwe Eissler** // Chief Physician of Gynecology and Obstetrics, St. Elisabethen-Krankenhaus (St. Elisabethen Hospital), Frankfurt, Germany

#### Fusion fiber light cables

Fusion fiber light cables meet the highest standards in endoscopy.

- Extremely high temperature resistance
- Much longer service life
- Easier to handle thanks to improved flexibility and steel kink protection
- Recommended for 4K systems due to improved efficiency
- **High light transmission** for uniform illumination



The greenICG pure mode enables specific, high-contrast visualization as well as differentiation of tissue structures, e.g., in the case of lymph nodes and the lymphatic channels. The grayscale visualization enables detailed examination of the key structures.



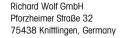
# System green

## System overview



spirit of excellence

#### **Light source** Camera **PANOVIEW ULTRA telescopes** Light source LEDgreen bndl Logic 4K Camera Controller bndl Telescope Ø 10 mm, WL 305 mm Comprising: Comprising: Light source LEDgreen (5165002), 4K Camera Controller Logic Patch cable, RJ45 SFTP, 0.5 m 30° ..... 8934462 (5525301), USB handheld remote (72325378), Power cable control (5525401), power cable 50° ...... **8934463** (2440.03) ...... 51650021 (244003), USB flash memory Telescope Ø 10 mm, 32 GB (72321829), HDMI/HDMI WL 440 mm cable, lockable, 0° 89344416 3.0 m (103847) ..... **55253011** 30° ..... **89344426** For this: 50° ..... **89344436** Logic HD camera head green 85525812 Fiber light cable **Monitors** Accessories Fusion fiber light cable bndl LCD monitor 4K 31" Reprocessing basket 4,096 x 2,160 pixels / 17:9, for camera head Comprising: WxHxD: 754 x 456 x 69 mm, $(L \times W \times H)$ Fiber light cable, projector-side 445 x 200 x 73 mm ... 38047111 Weight: 11.8 kg ...... LMD-X310NB adapter (8095.07) and endoscopeor: side adapter (809509), fibre bund-LCD monitor 4K 55" le Ø 5.0 mm and 3,840 x 2,160 pixels / 16:9, color code gray WxHxD: 1,265 x 772 x 86 mm, Weight: 35.2 kg .....LMD-X550NB 3.0 m long .................................806550301 3.5 m long ......806550351



Tel.: +49 7043 35-0 Fax: +49 7043 35-4300 info@richard-wolf.com Co-CEOs: Jürgen Pfab Jürgen Steinbeck Trade Register: Mannheim HRB 510031 VAT no.: DE144521586 Tax no.: 48020/00171

